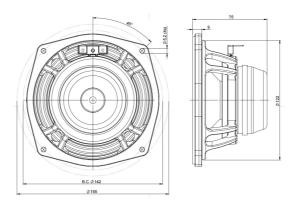


5MDN38

LF Drivers - 5.0 Inches



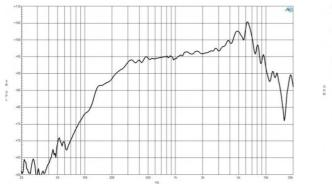


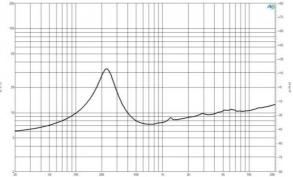
- 200 W continuous program power capacity
 38 mm (1.5 in) aluminium voice coil
 240 10000 Hz response

- 96 dB sensitivity
- Shorting copper cap for extended HF response



8Ω





PARAMETERS⁴

SPECIFICATIONS

Nominal Diameter	127 mm (5.0 in)
Nominal Impedance	8 Ω
Minimum Impedance	7.0 Ω
Nominal Power Handling ¹	100 W
Continuous power handling ²	200 W
Sensitivity (1W/1m) ³	96.0 dB
Frequency Range	240 - 10000 Hz
Voice Coil Diameter	38 mm (1.5 in)
Winding Material	Aluminium
Former Material	Glass Fibre
Winding Depth	10.0 mm (0.4 in)
Magnetic Gap Depth	6.0 mm (0.24 in)
Flux Density	1.25 T

MOUNTING AND SHIPPING INFO

Overall Diameter	155 mm (6.1 in)	
Bolt Circle Diameter	142 mm (5.6 in)	
Baffle Cutout Diameter	122.0 mm (4.8 in)	
Depth	75 mm (2.95 in)	
Flange and Gasket Thickness	9 mm (0.35 in)	
Air Volume Occupied by Driver $0.35 \mbox{ dm}^3 \mbox{ (0.01 ft}^3)$		
Net Weight	0.94 kg (2.07 lb)	
Net Weight Shipping Units	0.94 kg (2.07 lb)	
5	3 • • •	

DESIGN

Surround Shape	Triple Roll
Cone Shape	Exponential
Magnet Material	Neodymium Ring
Spider	Single
Pole Design	Straight Pole
Woofer Cone Treatn	nent WP Waterproof Front Side

Resonance Frequency	240 Hz
Re	5.6 Ω
Qes	0.54
Qms	2.6
Qts	0.45
Vas	0.6 dm ³ (0.02 ft ³)
Sd	95.0 cm ² (14.7 in ²)
η٥	1.7 %
Xmax	± 3.5 mm
Xvar	± 2.5 mm
Mms	9.0 g
BI	11.5 Txm
Le	0.4 mH

444 Hz

SERVICE KIT

Recone kit

RCK005MDN388

EBP

2 hours test made with continuous pink noise signal within the range Fs-10Fs. Power calculated on rated minumum impedance. Loudspeaker in free air.
 2. Power on Continuous Program is defined as 3 dB greater than the Nominal rating.
 3. Applied RMS Voltage is set to 2.83 V for 8 ohms Nominal Impedance.
 4. Thiele-Small parameters are measured after a high level 20 Hz sine wave preconditioning test.

B&C Speakers s.p.a.