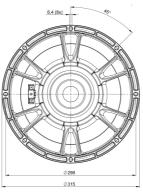
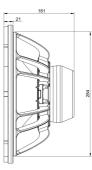


**12BG76** 8Ω

# LF Drivers - 12.0 Inches



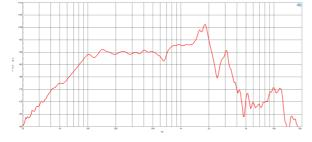


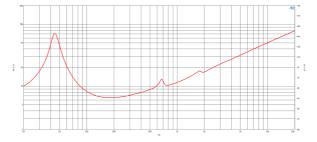


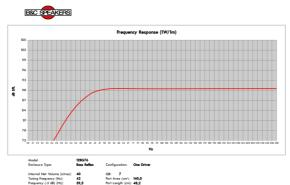
- 1000 W continuous program power capacity
- 76 mm (3 in) copper voice coil
- 45 1000 Hz response
- 92 dB sensitivity
- FEA optimized Neodymium magnet assembly
- Aluminum demodulating ring for very low distortion
- Double silicone spider with optimized compliance
- Ventilated voice coil gap for reduced power compression



LF Drivers- 12.0 Inches







### **SPECIFICATIONS**

#### 320 mm (12.0 in) Nominal Diameter 8 Ω Nominal Impedance 6.5 Ω Minimum Impedance 500 W Nominal Power $\mathsf{Handling}^1$ 1000 W Continuous power handling<sup>2</sup> 92.0 dB Sensitivity (1W/1m)<sup>3</sup> 45 - 1000 Hz Frequency Range 76 mm (3.0 in) Voice Coil Diameter Copper Winding Material Glass Fibre Former Material 25.0 mm (0.98 in) Winding Depth 11.5 mm (0.45 in) Magnetic Gap Depth 1.25 T Flux Density

### DESIGN

Surround Shape	Roll
Cone Shape	Radial
Magnet Material	Neodymium Ring
Spider	Double Silicone
Pole Design	T-Pole
Woofer Cone Treatment TWP W	/aterproof Both Sides
Recommended Enclosure	40.0 dm <sup>3</sup> (1.41 ft <sup>3</sup> )
Recommended Tuning	42 Hz

### PARAMETERS<sup>4</sup>

Resonance Frequency	44 Hz
Re	5.4 Ω
Qes	0.44
Qms	5.9
Qts	0.41
Vas	32.0 dm <sup>3</sup> (1.13 ft <sup>3</sup> )
Sd	522.0 cm <sup>2</sup> (80.91 in <sup>2</sup> )
ηο	0.65 %
Xmax	± 9.5 mm
Xvar	± 14.0 mm
Mms	148.0 g
BI	22.7 Txm
Le	1.1 mH
EBP	100 Hz

# MOUNTING AND SHIPPING INFO

Overall Diameter	315 mm (12.4 in)
Bolt Circle Diameter	298 mm (11.73 in)
Baffle Cutout Diameter	284.0 mm (11.18 in)
Depth	161 mm (6.34 in)
Flange and Gasket Thickr	ness 21 mm (0.83 in)
Air Volume Occupied by D	Oriver 2.0 dm <sup>3</sup> (0.07 ft <sup>3</sup> )
Net Weight	5.3 kg (11.68 lb)
Net Weight Shipping Units	5.3 kg (11.68 lb)

# SERVICE KIT

Recone kit	RCK12BG/68

# B&C Speakers s.p.a.

2 hours test made with continuous pink noise signal within the range Fs-10Fs. Power calculated on rated minumum impedance. Loudspeaker in free air.
 Power on Continuous Program is defined as 3 dB greater than the Nominal rating.
 Applied RMS Voltage is set to 2.83 V for 8 ohms Nominal Impedance.
 Thiele-Small parameters are measured after a high level 20 Hz sine wave preconditioning test.